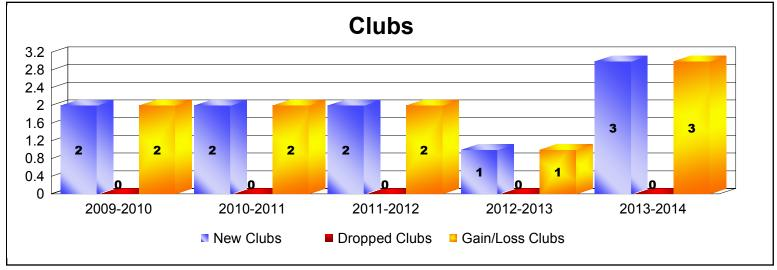
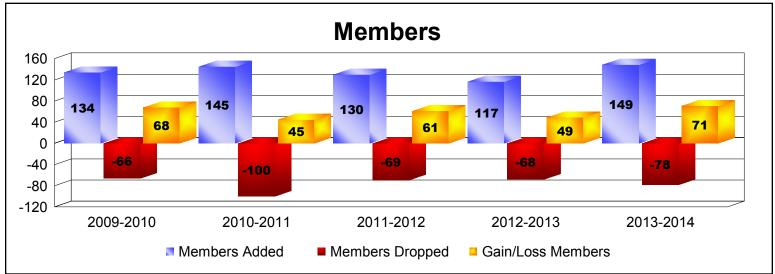
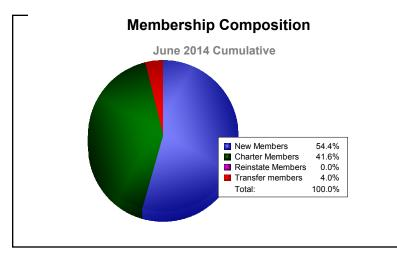
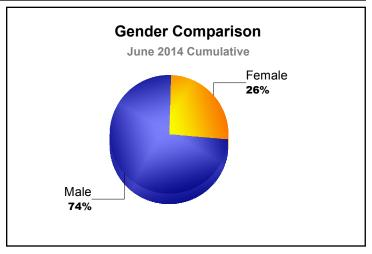
District 111NW As of June 2014 Cumulative

Year	New Clubs	Dropped Clubs	Gain/ Loss Clubs	New Members	Charter Members	Reinstate Members	Transfer Members	Total Member Added	Total Members Dropped	Gain/ Loss Members
2009-2010	2	0	2	87	41	1	5	134	-66	68
2010-2011	2	0	2	83	40	15	7	145	-100	45
2011-2012	2	0	2	81	43	1	5	130	-69	61
2012-2013	1	0	1	92	20	0	5	117	-68	49
2013-2014	3	0	3	81	62	0	6	149	-78	71
Average	2	0	2	85	41	3	6	135	-76	59









MBR0065 Page 1 of 1 9/2/2014 12:31:38PM